

Magma

9918 Via Pasar, San Diego, CA 92126, USA Phone (800) 285-8990 US, (858) 530-2511 • Fax (858) 530-2733

www.magma.com

© 2007 Mission Technology Group, Incorporated, DBA Magma

This publication is protected by Federal Copyright Law, with all rights reserved. No part of this publication may be copied, photocopied, reproduced, stored in a retrieval system, translated, transmitted or transcribed, in any form or by any means manual, electric, electronic, electro-magnetic, mechanical, optical or otherwise, in whole or in part without prior written consent from Mission Technology Group, Inc..


Information presented by Magma in this manual is believed to be accurate and reliable. However, Magma assumes no responsibility for its use. No license is granted by implication or otherwise to any rights of Magma.

Trademarks and registered trademarks are proprietary to their respective manufacturers.

Product specifications and prices are subject to change without notice.

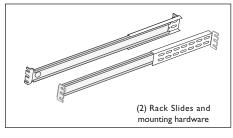
09-09964-01-A


Package Contents











IMPORTANT

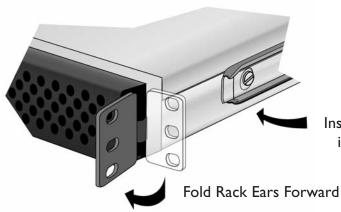
Important safety information and other information on how to use Magma ExpressBox⁴ are provided in the User Guide. This manual is available online for a download at www.magma.com/support/manuals.

Install in the Cabinet

Secure the rack mount slides to the inside of the cabinet using the provided screws and bracket as described in the provided Installation Instructions sheet.

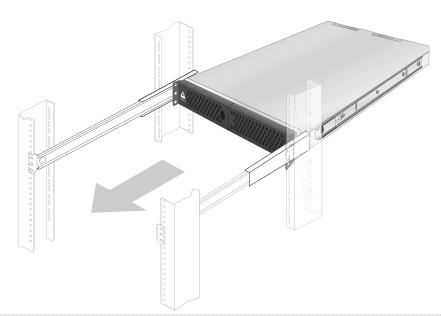
Fold the hinged mounting brackets on the front of the chassis forward. Insert the chassis into the slides, front first, from the rear of the cabinet.





Insert chassis into slides

Slide the chassis forward using the slide rails as a guide. Push the chassis forward until you can unfold the front hinged mounting brackets and secure to front the rack posts.



Quick Installation Guide



Magma

ExpressBox⁴ 1U

Insert PCIe Host Card and Connect Cables

Insert the Magma PCIe host card into a vacant x8 or x16 PCI Express slot in host computer or server. Secure with retaining screw.




Connect one end of the PCI Express cable to the Magma PCIe Host card installed in the host computer. Connect the power cords and other end of PCIe cable at the rear of the enclosure.



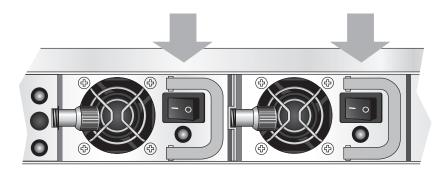
3 Apply Power Correctly

It is important to apply power to ExpressBox⁴ first and then the computer. This allows the computer BIOS to identify and assign resources properly.

Turn on power using the master power switch on the front of the chassis.



NOTE: There are two power supply modules included in ExpressBox⁴. Ensure that the ON/OFF switch is in the ON position.

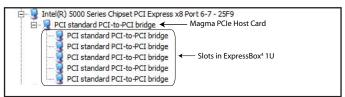


Magma ExpressBox⁴ will be transparent to your operating system. There is no software required for proper configuration; however your operating system may prompt for software or drivers for PCI Express cards later.

How to Verify Installation

When installed properly, the slots in ExpressBox4 will be visible in your Windows Device Manager or Apple System Profiler. If the slots are not visible, or have a problem, go to Troubleshooting.

I.Windows Enterprise Server 2000: Click on START > CONTROL PANEL > SYSTEM > HARDWARE > DEVICE MANAGER > View > View by Connections > Open PCI Express Root Port to see open slots in

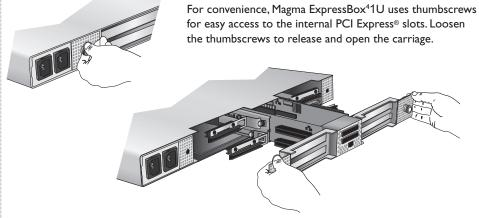


2. MAC OS X: Click on ABOUT THIS MAC > MORE INFO > DEVICES > Open 'PCI cards' option on left side to see open slots in ExpressBox

Card	Type	Bus	Slot	A
ATY,RadeonX1900	display	PCI	Slot-1	
pci-bridge	PCI-to-PCI Bridge	PCI	Slot-3 ←	 Magma PCIe Host Card
pci-bridge	PCI-to-PCI Bridge	PCI	Slot-3@5,0,0	
pci-bridge	PCI-to-PCI Bridge	PCI	Slot-3@5,1,0	
pci-bridge	PCI-to-PCI Bridge	PCI	Slot-3@5,2,0	← Slots in ExpressBox
pci-bridge	PCI-to-PCI Bridge	PCI	Slot-3@5,3,0	3iots III Expression
pci-bridge	PCI-to-PCI Bridge	PCI	Slot-3@5,4,0	

5 Install PCI Express cards

For easy serviceability, the PCI Express slots are accessible without removing the lid of the enclosure. The backplane is mounted to a movable carriage from the rear of the chassis.



Adjustable card retainers should be used to hold the PCI Express cards securely in place. Use the thumbscrews to loose and rotate the card retainers to the appropriate position for securing the card.

Be sure to apply power to ExpressBox⁴ first, then the host computer. Your operating system may prompt for software or drivers for the PCI Express cards you have installed in ExpressBox⁴. Follow instructions provided by the PCI Express card manufacturer.

Additional Features:

SNMP protocol support:

The expansion system utilizes the SNMP protocol to monitor and report normal operation parameters as well as alerts and failure events. It offers the following features:

- Support for SNMP v2.
- Real time, Ethernet-based system health reporting is accessible via a standard web browser or an equivalent SNMP-based agent, while the chassis can support both DHCP and static IP setups.
- Flexible SNMP trap management allows for early detection of chassis failures. Such events include: chassis overheating, swappable fan failure and swappable power supply failure.
- Real time reporting of chassis temperature as probed in two locations within the chassis is available via the same interface.
- The SNMP agent supports managers across multiple platforms (DOS, Linux, UNIX etc.)

In addition to SNMP monitoring and reporting, the chassis features an fan failure or power supply failure.

Hot-Plug support:

Removal and replacement of PCI Express peripheral cards is supported via an independent hot-plug mechanism as follows:

audible, alert for over-temperature,

- User friendly interface allows initiating a hot-swap request without affecting the operation of the entire system.
- Any one of the four PCle peripherals can be stopped and replaced with the same or equivalent peripheral.
- All four expansion slots are designed to protect a PCle peripheral electrically in the event of its surprise removal.





IMPORTANT: Additional information about configuring SNMP and utilizing Hot-Plug features can be found in the user manual at www.magma.com/support/manuals.

Troubleshooting

Problem: ExpressBox⁴ does not power on.

Solution: Make sure both power cords are connected to power source. Make sure both power supplies are set to ON or 1 on the front of the chassis. Push power button on front left side of chassis to power up. You should see two green LED's, one on each power supply. You should see a green led next to the lightening bolt picture.

Problem: System halted on boot.

Solution: Make sure the Magma PCle host card is properly seated in the host computer and check the DIP switch setting on the host card. The DIP switch setting must be x8 if the host card is inserted into a x8 PCI Express slot or set to x4 if using a x4 PCI Express slot.

Problem: Additional slots not seen in Device Manager.

Solution: Make sure the cable is installed correctly. The lower connection should be used for connecting a single chassis to a host machine. The upper connection

should be used for expanded or "daisy-chained" configurations. You will be able to locate your PCI Express cards under one of the root ports in your host system by viewing Device Manager or Apply System Profiler.

If trouble persists, contact Technical Support.



Technical Help

Contact Technical Support by phone at (858) 530-2511. Support is available Monday through Friday, 8:00 AM to 5:00 PM Pacific Time.

Web: www.magma.com/support

FCC Statement

NOTE: This equipment has been tested and found to comply with the limits for a Class A digital device, pursuant to part 15 of the FCC Rules. These limits are designed to provide reasonable protection against harmful interference when the equipment is operated in a commercial environment. This equipment generates, uses, and can radiate radio frequency energy and, if not installed and used in accordance with the instruction manual, may cause harmful interference to radio communications. Operation of this equipment in a residential area is likely to cause harmful interference in which case the user will be required to correct the interference at his own expense.

This device complies with Part 15 of the FCC Rules. Operation is subject to the following two conditions: (1) this device may not cause harmful interference, and (2) this device must accept any interference received including interference that may cause

Changes or modifications not expressly approved by the party responsible for compliance could void the user's authority to operate the equipment.

Industry Canada

This Class A digital apparatus complies with Canadian ICES-003.

Cet appareil numériqué de la classe A est conformé à la norme NMB-003 du Canada

The product(s) described in this manual complies with all applicable European Union (CE) directives. Magma will not retest or recertify systems or components that have been reconfigured by customers.

Warranty and Repair Policy For Magma ExpressBox⁴ 1U

30 DAY MONEY BACK GUARANTEE. Your satisfaction is extremely important to us, and your feedback helps us improve our products and services. If for any reason you are not 100% satisfied with your Magma product, contact the Magma Sales Department, and return your product postmarked within 30 days of the invoice date for a full refund or exchange, excluding shipping and handling charges, and any international duties. After 30 days, product may be returned only for repair or replacement, as provided below under Product Warranty. In order to receive full-credit for the price of the product, all returned products must be returned 100% complete and in new condition, including all components and other accessories provided by the manufacturer, with all original manuals and documentation, in the original container and packing materials. The value of any missing components or other accessories will be deducted from the refund. Refunds will be made with the same method of payment as the original order when purchased direct from Magma only. Credit card refunds may be made only to the same card used for the original purchase. If a check was used, a refund may take up to 45 days.

 $PRODUCT\,WARRANTY.\,\,Magma\,\,warrants\,\,this\,\,product\,\,to\,\,be\,\,free\,\,from\,\,defects\,\,in\,\,material\,\,or\,\,work manship,\,so\,\,long\,\,as\,\,used\,\,in\,\,defects\,\,in\,\,material\,\,or\,\,work manship,\,so\,\,long\,\,as\,\,used\,\,in\,\,defects\,\,in\,\,material\,\,or\,\,work manship,\,so\,\,long\,\,as\,\,used\,\,in\,\,defects\,\,in\,\,material\,\,or\,\,work manship,\,so\,\,long\,\,as\,\,used\,\,in\,\,defects\,\,in\,\,material\,\,or\,\,work manship,\,so\,\,long\,\,as\,\,used\,\,in\,\,defects\,\,in\,\,material\,\,or\,\,work manship,\,so\,\,long\,\,as\,\,used\,\,in\,\,defects\,\,in\,\,material\,\,or\,\,work manship,\,so\,\,long\,\,as\,\,used\,\,in\,\,defects\,\,i$ accordance with its applicable documentation, for a period of one (I) year from the date of shipment to you (the "Warranty Period"). Should you need to return this product for any reason, you must first obtain a Returned Material Authorization (RMA) number by calling 858.530.2511, or completing a Technical Support Request form on our website at www.magma.com. Your RMA number will be valid for only 30 days after it was issued to you. If you do not return your product within 30 days, you must obtain another RMA number. You are responsible for packaging the product, including its components and other accessories, its original manual or other printed material, all in a well-padded, sturdy box, with adequate protection for shipment, and you must pay the shipping, insurance, excise or other taxes and similar costs to get it to us. We strongly recommend you fully insure it, and also that you use a shipping method which provides you a tracking number you should retain for proof that we received it. The RMA number must appear on both the inside and outside of the box. Boxes without RMA numbers appearing on the outside will not be accepted, and will be returned.

Return it to: Magma Returns Department

ATTN: RMA # _

9918 Via Pasar San Diego, CA 92126 USA

Products received with physical defects must be reported to a Magma Technical Support Specialist immediately upon receipt, even if functioning properly despite the defect. It could impact upon future Product Warranty options if not reported immediately. If returned during the Warranty Period, we will repair or replace your product, in our sole discretion. We will return your repaired or replaced product to you within 7 business days of receipt at our dock, freight prepaid via ground service, unless a Technical Support Specialist informs you of an extended date. If your product requires repair due to an item not covered by this warranty, or is outside its Warranty Period, you may instruct us to repair it at our quoted price, if it can be repaired, or we will return it to you without repair. This warranty does not cover: (a) damage or loss during transport; (b) damages as a result of natural elements such as rain, snow, fire, or other calamities; (c) damage from misuse, abuse, or accidents, (d) repainting, refinishing, or refurbishing the product; (e) labor required to diagnose the problem if such problem is a result of any of the foregoing conditions; or (f) products that have previously owned, or purchased secondhand. This warranty shall be void if any product: (1) is altered, repaired, or any attempt at the same has been made by any party not authorized by us; (2) has had the serial number or any labels removed, altered, or tampered with; or (3) has not been operated within conditions required by the specifications.

You must exercise your warranty claim within one (I) year from the date the product was originally shipped to you. If we issue you ar RMA number, it does not mean we have determined that your product is still under warranty

THIS WARRANTY IS IN LIEU OF ALL OTHER WARRANTIES, EXPRESS OR IMPLIED, AND WE EXPRESSLY DISCLAIM ALL OTHER WARRANTIES TO THE MAXIMUM EXTENT ALLOWED BY LAW, INCLUDING THE IMPLIED WARRANTIES OF MERCHANTABILITY, FITNESS FOR ANY PARTICULAR PURPOSE AND NON-INFRINGEMENT. Our sole liability, and your sole remedy, in contract, tort, or otherwise, shall be limited to repair or replacement of defective product. We will not be liable for indirect, direct, special, punitive, or consequential damages of any kind, including loss of use, loss or damage to other equipment, or lost profits arising out of or in connection with use of the product, even if we have been advised of the possibility of such damages. In some jurisdictions, the foregoing disclaimers or limitations on damages are prohibited or limited by law, so they may

DOA (DEAD ON ARRIVAL) PRODUCTS. Magma product is considered DOA if it displays symptoms of hardware failure within 30 days of shipment. If you believe that your product is DOA, please contact Magma Technical Support within 30 days of shipment. A Magma Technical Support Specialist may offer the following options:

a. Complete Replacement:The same product that you ordered will be shipped to you at Magma's expense.

b. Component Replacement: If it can be determined that a particular component is causing the failure, (e.g. power supply) a replacement component will be shipped to you at Magma's expense.

In both instances mentioned above, a Magma Technical Support Specialist may choose to issue a 'Call Tag' to retrieve the defective product at Magma's expense. It is your responsibility to ensure the defective product is properly packaged for shipment and ready at the time of the scheduled Call Tag pick-up.

If the reported product problem is deemed by a Magma Technical Support Specialist to be either (I) NOT DOA, or (2) DOA more than 30 calendar days after shipment, the standard Product Warranty will apply.

 $Magma\ reserves\ the\ right\ to\ test\ returned\ DOA\ product.\ If\ the\ condition\ of\ the\ product\ is\ misrepresented,\ Magma\ may\ impose\ a\ \75.00

 $PRODUCTS\ DAMAGED\ IN\ SHIPPING.\ Magma\ ensures\ that\ all\ Products\ will\ be\ suitably\ packed, marked\ and\ shipped\ in\ accordance\ with\ packed\ p$ common carrier and other applicable requirements. It is your responsibility to handle damage caused in shipping. Therefore, it is highly recommended that you do not sign the delivery receipt for your shipment until you have determined that it is free of shipping damage. If you determine that the Product has been damaged in shipping, you are responsible for filing a damage claim with the freight company.

ADVANCED REPLACEMENT SERVICE. Magma offers an Advanced Replacement Service primarily intended to address severe problems encountered in a system within the first 60 days after shipment. Under the terms of this service, Magma will expedite the shipment of a replacement product prior to receiving the defective product. Advanced replacements are available by providing a VISA, MasterCard or American Express card which will be charged the list price of the replacement product and associated shipping costs. The cost for this service is ranges from \$25 to \$100 plus a 25% restocking fee. Credit for the purchase price of the original product will be issued 7-10 business days after receipt of the original product.

The original product must be returned to Magma with all parts and components that were shipped with it, in undamaged condition You are responsible for missing components and/or systems or components that are found to be physically damaged upon return. Advanced Replacement Service is not offered for the following products:

a. Out of Warranty products: If your product is out of warranty and requires repair, please refer to the Out of Warranty Repair Service detailed below. b. OEM branded products: If your product is manufactured by Magma, but carries another brand name, please contact the company whose brand name appears on the product, or the third-party company who sold you the product for information regarding their advanced

NON-RETURNED ADVANCED REPLACEMENTS. Defective product cannot be returned for credit after 90 days following arrival of your Advanced Replacement

EXPEDITED REPAIR OPTIONS. Although Magma does not offer an Expedited Repair Program, there are methods to expedite the receipt of your replaced or repaired Product:

a. Expedited Shipping: You may request priority shipping and must bear the extra costs of priority shipping by providing a VISA,

MasterCard or American Express card number to a Technical Support Specialist when the RMA number is requested b. Advanced Replacement: The fee-based Advanced Replacement Service described above is the quickest method to replace

OUT OF WARRANTY REPAIR SERVICE. Magma will attempt to repair out-of-warranty defects at an additional charge. You will be charged a minimum evaluation fee of \$150 (includes I hour of test and repair time, additional test time will be charged at \$75 per hour). You are responsible for all shipping charges. If repairs are authorized, the evaluation fee will be deducted from the cost to repair the product. If repairs are not authorized, you will be responsible for paying the evaluation fee. Once evaluation has been completed, a Technical Support Specialist will contact you with any options you may have and to request your authorization of the repair work before the repair is performed. It is highly recommended that you provide a day-time telephone number and email address to ensure that the Technical Support Specialist can reach you to discuss your repair options. Please call for an RMA number before returning the product.

You must provide you-r authorization or decline the repair cost within 10 days of notification. If you fail to respond within 30 days after you were informed of the repair charge, Magma will close the RMA automatically and return the product to you, as is. Magma warrants an out-of-warranty repaired product for a period of 90 days from the date of repair.

 ${\sf EXTENDED\,WARRANTY.\,\,Magma\,\,will\,\,extend\,\,the\,\,terms\,\,of\,\,our\,\,standard\,\,\,I-year\,\,warranty\,\,for\,\,an\,\,additional\,\,\,I\,\,year\,\,if\,\,you\,\,opt\,\,to}$ purchase an extended warranty at the time of the purchase of the particular Magma product to which it relates. An extended warranty cannot be purchased at a later time. If you opt for the extended warranty plan, the total warranty period on your Magma product will be 2 years from the date of shipment

For questions, contact Magma at (858) 530-2511 or visit us on the web at www.magma.com.